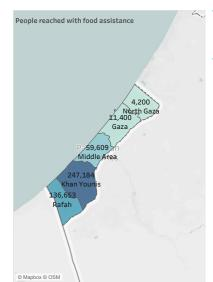


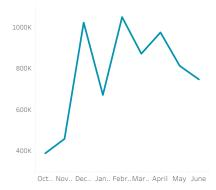
GAZA Emergency

Food Security Sector Emergency Response Dashboard



The boundaries and names shown and the designations used in this map do not imply official endorsement or acceptance by the United Nations.

People reached per month (October 2023-June 2024)







Daily Target



Funding Required (Gaza) (\$) (oPt. Flash Appeal '24) 680.5 M



118,513

Submit your data here

430,538





People reached for filtered reporting period*

459,046


The figure above represent people benefiting from food parcels and vouchers/CBT. It does not include other complementary assistance (hot meals, bread, flour, and fresh product parcel).



FSS partners operating in the selected reporting period

9

People reached by FSS partner



 $\underline{\textbf{Note}} : \mathsf{Move}$ your cursor over the number to view the implementing



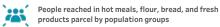
IDPs in public shelters

28,508 Voucher/CBT

People reached by population groups IDPs in UNRWA shelters 217,162 123,371 IDPs in host families

People reached in hot meals, flour, bread, and fresh products parcel**

> Bread 600.000



IDPs in UNRWA shelters 600,000



Farmers/herders reached with fodder distribution

*Note: this represents the number of people reached in the selected week from the total daily target of 2.1 M individual

** $\underline{\text{Note}}$: Weekly reach with hot meals, bread, and flour is estimated based on the distributed units

<u>Disclaimer</u>: Figures on food assistance was done in collaboration among various partners. Therefore, the numbers presented may encounter double counting.